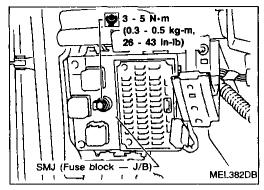
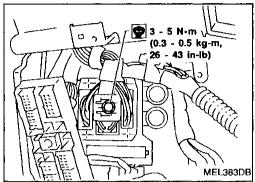
SUPER MULTIPLE JUNCTION (SMJ)





INSTALLATION

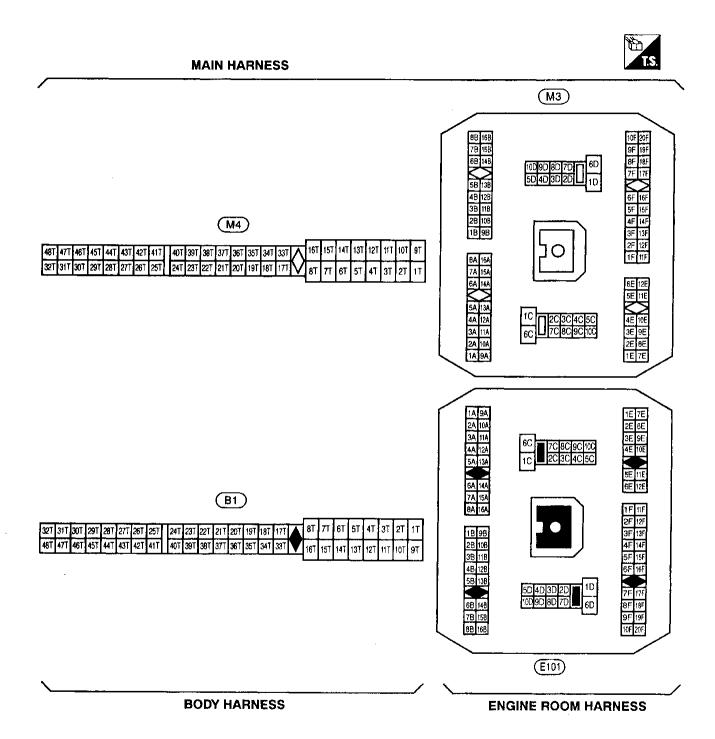
To install FUSE BLOCK (J/B) and SMJ, tighten bolts until orange "fulltight" mark appears and then retighten to specified torque as required.

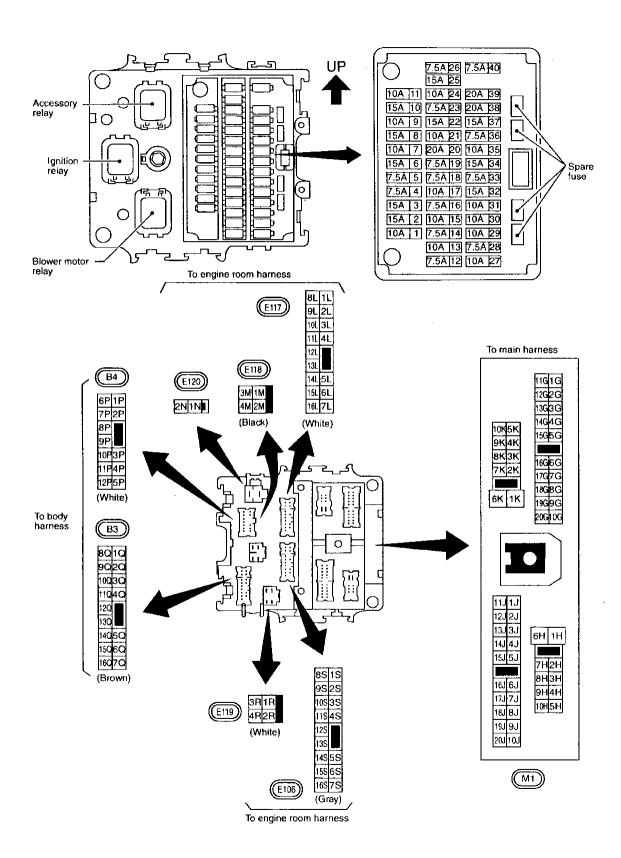
●: 3 - 5 N·m

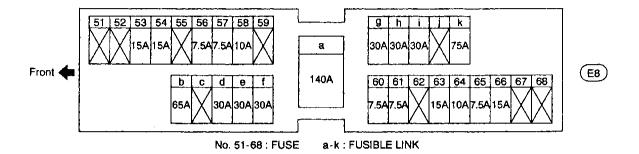
(0.3 - 0.5 kg-m, 26 - 43 in-lb)

CAUTION:

Do not overtighten bolts, otherwise, they may be damaged.

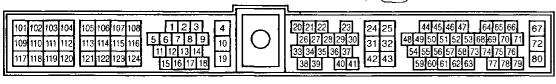






MEL604E

ECM (ECCS CONTROL MODULE) (F101)





A/T CONTROL UNIT (F103)

											7	ட															
1 5	2		3	4		9	10	11	12	13	14	15		ı	23	24	25	26	27	28	29	30	31	32	33	34	35
5	6	1	7	8		16	17	18	19	20	21	22	띧		36	37	38	39	40	41	42	43	44	45	46	47	48



ABS CONTROL UNIT

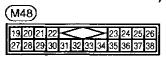
(E114)

1 2 3 4 5 6 7 8 9 10 11 12 13 14 15 16 17 18 19 20 21 22 23 24 25 26 27 28 29 30 31 32 33 34 36 36 37 38 39 40 41 42 43 44 45 46 47 48 49 50 51 52 53 54 55 56 57 58 59 60 61 62 63 64 65 66 67 68 69 70 71 72 73 74 75 76 77 78 79 80 81 82 83



BCM (BODY CONTROL MODULE)



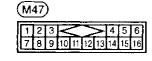






A/C AUTO AMP. (In BCM)

M92 17/18/19/20 21/22/23/2 25/26/27/28/20/20/21/22/23/24/25/2





AIR BAG DIAGNOSIS SENSOR UNIT (Z4)





